# The Annual Quality Assurance Report (AQAR) of the IQAC

All NAAC accredited institutions will submit an annual self-reviewed progress report to NAAC, through its IQAC. The report is to detail the tangible results achieved in key areas, specifically identified by the institutional IQAC at the beginning of the academic year. The AQAR will detail the results of the perspective plan worked out by the IQAC. (*Note: The AQAR period would be the Academic Year. For example, July 1, 2012 to June 30, 2013*)

n		
SREE SEVUGAN ANNAMALAI COLLEGE		
DEVAKOTTAI		
DEVAKOTTAI EXTENSION		
DEVAKOTTAI		
TAMIL NADU		
630 303		
dvkssac@yahoo.co.in		
04561-272251, 279208		
n:		
04561-279066		
9443502890		

Name of the IQAC Co-ordinator:	A.S.Arulsamy
Mobile:	9488006463
IQAC e-mail address:	dvkssac@yahoo.co.in / dvkssac@gmail.com

## 1.3 NAAC Track ID (For ex. MHCOGN 18879) TNCOGN16458

1.4 Website address:

www.sreesevuganannamalaicollege.org. in

Web-link of the AQAR: www.

www.sreesevuganannamalaicollege.org.in/AQAR2015-16.doc

For ex. http://www.ladykeanecollege.edu.in/AQAR201213.doc

## 1.5 Accreditation Details

Sl. No.	Cycle	Grade	CGPA	Year of	Validity	
SI. INO.		Grade	COFA	Accreditation	Period	
1	1 <sup>st</sup> Cycle	В	2.60	2014	2014 to	
1		Б	2.60	2.00 2014	2014	2019
2	2 <sup>nd</sup> Cycle					
3	3 <sup>rd</sup> Cycle					
4	4 <sup>th</sup> Cycle					

1.6 Date of Establishment of IQAC :	DD/MM/YYYY	03.10.2011	

**1.7 AQAR for the year** (for example 2010-11)

2015 - 2016

٦

1.8 Details of the previous year's AQAR submitted to NAAC after the latest Assessment and Accreditation by NAAC ((for example AQAR 2010-11submitted to NAAC on 12-10-2011)

i. AQAR <u>2013-14</u> ii. AQAR <u>2014 -15</u>	(20/04/2018) (17/09/2018)
ii. AQAR <u>2014 -15</u> iii. AQAR	(17/09/2018) (DD/MM/YYYY)
iv. AQAR	(DD/MM/YYYY)
1.9 Institutional Status	
University	State 🗸 Central 🗌 Deemed 🗌 Private
Affiliated College	Yes 🖌 No 🗔
Constituent College	Yes No
Autonomous college of UGCYes	
Regulatory Agency approved Insti	tution Yes No
(eg. AICTE, BCI, MCI, PCI, NCI)	
Type of Institution Co-education	on  Men Women
Urban	Rural I Tribal
Financial Status Grant-in-ai	d $\checkmark$ UGC 2(f) $\checkmark$ UGC 12B $\checkmark$
Grant-in-aid	$I + Self Financing$ $\checkmark$ Totally Self-financing
1.10 Type of Faculty/Programme	
Arts 🖌 Science 🗸	Commerce 🖌 Law 🗌 PEI (Phys Edu)
TEI (Edu) Engineering	Health Science Management
Others (Specify)	Not Applicable
1.11 Name of the Affiliating Universi	ty (for the Colleges)

## 1.12 Special status conferred by Central/ State Government-- UGC/CSIR/DST/DBT/ICMR etc

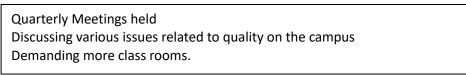
Nil			
Autonomy by State/Central Govt. / University	Nil	]	
University with Potential for Excellence	NA	UGC-CPE	NA
DST Star Scheme	NA	UGC-CE	NA
UGC-Special Assistance Programme	✓	DST-FIST	NA
UGC-Innovative PG programmes	NA	Any other (Specify)	NA
UGC-COP Programmes	NA		

# 2. IQAC Composition and Activities

2.1 No. of Teachers	11
2.2 No. of Administrative/Technical staff	5
2.3 No. of students	2
2.4 No. of Management representatives	3
2.5 No. of Alumni	3
2. 6 No. of any other stakeholder and	2
community representatives	
2.7 No. of Employers/ Industrialists	2
2.8 No. of other External Experts	

2.9 Total No. of members	25 (*3 Dual Positions)
2.10 No. of IQAC meetings held	4
2.11 No. of meetings with various stakeholders:	No. 4 Faculty 2
Non-Teaching Staff Students 1	Alumni 1 Others
2.12 Has IQAC received any funding from UGC du If yes, mention the amount	ring the year? Yes No
2.13 Seminars and Conferences (only quality relate	d)
(i) No. of Seminars/Conferences/ Workshops/	Symposia organized by the IQAC
Total Nos. Nil International Nil	National Nil State Nil Institution Level Nil
(ii) Themes	

2.14 Significant Activities and contributions made by IQAC



## 2.15 Plan of Action by IQAC/Outcome

The plan of action chalked out by the IQAC in the beginning of the year towards quality enhancement and the outcome achieved by the end of the year \*

Plan of Action	Achievements
Protected drinking water for all the	Now made available with a new RO
students	Plant near Chemistry Department.
Regular sanitation at Boys and	Now arranged permanently.
Girls toilets	
More class rooms demanded	Under Construction

\* Attach the Academic Calendar of the year as Annexure.

2.15 Whether the AQAR was placed in statutory body	Yes 🖌 No
Management Syndicate Provide the details of the action taken	Any other body
<ul> <li>All buildings got painted</li> <li>New Ro water purifier system sand</li> <li>Additional classrooms approved</li> </ul>	ctioned and installed.

## Criterion – I

# I. Curricular Aspects

1.1 Details about Academic Programmes
---------------------------------------

Level of the Programme	Number of existing Programmes	Number of programmes added during the year	Number of self-financing programmes	Number of value added / Career Oriented programmes
PhD			3	
PG			5	
UG	8		2	
PG Diploma				
Advanced Diploma				
Diploma				
Certificate				
Others				
Total				

<b>Y</b>	
Innovative	

1.2 (i) Flexibility of the Curriculum: CBCS/Core/Elective option / Open options (ii) Pattern of programmes:

Pattern	Number of programmes
Semester	14
Trimester	
Annual	

 $\checkmark$ 

 1.3 Feedback from stakeholders\*
 Alumni
 Parents
 Employers
 Students

 (On all aspects)
 ✓
 ✓
 ✓
 ✓

 Mode of feedback
 :
 Online
 Manual
 ✓
 Co-operating schools (for PEI)

\*Please provide an analysis of the feedback in the Annexure

1.4 Whether there is any revision/update of regulation or syllabi, if yes, mention their salient aspects.

New Syllabus for UG & PG Courses from 2014 – 2015.

1.5 Any new Department/Centre introduced during the year. If yes, give details.

Nil

## Criterion – II

# 2. Teaching, Learning and Evaluation

2.1 Total No. of	Total	Asst. Pr	ofessors	Asso	ciate Professo	ors	Professors	Others
permanent faculty	46	31		14		0	01	
	34	34(SF)		-		-	-	
2.2 No. of permanent faculty with Ph.D. 15								
2.3 No. of Faculty Position	Ass	st.	Associat	-	Professors	0	others	Total

2.3 No. of Faculty Positions
Recruited (R) and Vacant (V)
during the year

ons	Asst.		Associa	ite	Profes	sors	Others		Total	
t (V)	Profes	sors	Profess	ors						
u ( • )	R	V	R	V	R	V	R	V	R	V
	0	3	0	0	0	0	0	1		4

2.4 No. of Guest and Visiting faculty and Temporary faculty

|| 33 (SF)

01(VF)

2.5 Faculty participation in conferences and symposia:

No. of Faculty	International level	National level	State level
Attended	11	27	1
Presented papers	14	24	1
Resource Persons	1	1	1

2.6 Innovative processes adopted by the institution in Teaching and Learning:

- Exposure to students/scholars and faculty members through seminars / workshops / lectures / Demos
- Departmental initiatives of sorts like weekly research colloquiums, web-sourced learning, etc.
- ICT Enabled Teaching-cum-Learning by students/scholars and faculty members

2.7 Total No. of actual teaching days

180

during this academic year

- 2.8 Examination/ Evaluation Reforms initiated by the Institution (for example: Open Book Examination, Bar Coding, Double Valuation, Photocopy, Online Multiple Choice Questions)
- 2.9 No. of faculty members involved in curriculum 10 (BS) restructuring/revision/syllabus development as member of Board of Study/Faculty/Curriculum Development workshop
- 2.10 Average percentage of attendance of students
- 84%

2.11 Course/Programme wise

distribution of pass percentage :

Title of the Programme	Total no. of students	Division						
1108.000	appeared	Distinction %	I %	II %	III %	Pass %		
UG	328	(4)7%	(76)28%	(62)23%	(6)2%	(148)		
						55%		
PG	_	(10)19%	(41)77%	(2)4%		(53)		
						100%		

- 2.12 How does IQAC Contribute/Monitor/Evaluate the Teaching & Learning processes:
- 2.13 Initiatives undertaken towards faculty development

Faculty / Staff Development Programmes	Number of faculty benefitted
Refresher courses	3
UGC – Faculty Improvement Programme	
HRD programmes	
Orientation programmes	2
Faculty exchange programme	
Staff training conducted by the university	
Staff training conducted by other institutions	
Summer / Winter schools, Workshops, etc.	
Others	



Nil

2.14 Details of Administrative and Technical staff

Category	Number of Permanent Employees	Number of Vacant Positions	Number of permanent positions filled during the Year	Number of positions filled temporarily
Administrative Staff	34	15	4	4
Technical Staff	0			

## **Criterion – III**

## 3. Research, Consultancy and Extension

3.1 Initiatives of the IQAC in Sensitizing/Promoting Research Climate in the institution

1.Orienting and motivating members of the staff for applying for projects with external funding agencies of all types.

## 3.2 Details regarding major projects

	Completed	Ongoing	Sanctioned	Submitted
Number	1			1
Outlay in Rs. Lakhs			5,53,300	

3.3 Details regarding minor projects

	Completed	Ongoing	Sanctioned	Submitted
Number			1	
Outlay in Rs. Lakhs			2,50,000	

#### 3.4 Details on research publications

	International	National	Others
Peer Review Journals			
Non-Peer Review Journals	7	3	
e-Journals	11		
Conference proceedings	5		

## 3.5 Details on Impact factor of publications:

Range 2.0 – 3.6241 Average 2.9552	index _	_ No s. in SCOPUS	-
-----------------------------------	---------	-------------------	---

#### 3.6 Research funds sanctioned and received from various funding agencies, industry and other organisations

Nature of the Project	Duration Year	Name of the funding Agency	Total grant sanctioned	Received
Major projects				
Minor Projects	1	CICT, CHENNAI	2,50,000	1,00,000

	Interdisciplinary Projects												
	Industry sponsored												
	Projects sponsored by the												
	University/ College Students research projects												
	(other than compulsory by the University)												
	Any other(Specify)												
	Total												
3.7 No. of books published i) With ISBN No Chapters in Edited Books 1													
<ul><li>ii) Without ISBN No</li><li>3.8 No. of University Departments receiving funds from</li></ul>													
UGC-SAP CAS DST-FIST													
	DPE			Ι	OBT Schen	ne/funds	-						
3.9 Fo	r colleges Autonom	у	CPE	] I	OBT Star S	cheme	-						
	INSPIRE		CE		Any Other	(specify)							
					5		-						
3.10 R	Revenue generated through con	sultancy	Nil										
3.111	No. of conferences	Level	International	Nationa	1 State	University	College						
		umber		1									
or		ponsoring gencies		UGC									
3.12 N	Io. of faculty served as experts	, chairpersons	s or resource pe	ersons	10								
2 1 2 8		- (1 1		•									
3.13 N	Io. of collaborations Intern	ational	National	An	iy other								
3.14 N	Io. of linkages created during t	his year											
3.15 T	otal budget for research for cu	rrent year in l	akhs :				_						
Fro	om Funding agency 2,50,000	From M	lanagement of	Universi	ity/College								
To	tal 2,50,000												

Type of Patent		Number
National	Applied	
	Granted	
International	Applied	Nil
	Granted	
Commercialised	Applied	]
	Granted	

--

3.17 No. of research awards/ recognitions received by faculty and research fellows Of the institute in the year

Total	International	National	State	University	Dist	College
		I	Nil			

3.18 No. of faculty from the Institution	
who are Ph. D. Guides	
and students registered under them	

3.19 No. of Ph.D. awarded by faculty from the Institution

3.20 No. of Research scholars receiving the Fellowships (Newly enrolled + existing ones)

6

8

JKF SKF Project renows Any other	JRF		SRF		Project Fellows		Any other	
----------------------------------	-----	--	-----	--	-----------------	--	-----------	--

3.21 No. of students Participated in NSS events:

 University level
 \_\_\_
 State level
 \_\_\_

 National level
 \_\_\_
 International level
 \_\_\_

3.22 No. of students participated in NCC events:

		University level	62	State level	5
		National level		International level	
3.23 No. of Awards won in NSS:	NIL				
		University level		State level	
		National level		International level	

3.24 No. of Awards won in NCC:

		Univ	ersity level	02	State level	01
		Natio	onal level		International level	
3.25 No. of Extension activi	ities organi	zed				
University forum		College forum	4			
NCC	1	NSS	8	Any	other	

3.26 Major Activities during the year in the sphere of extension activities and Institutional Social Responsibility

•

•

# Criterion – IV 4. Infrastructure and Learning Resources

4.1 Details of increase in infrastructure facilities:

Facilities	Existing	Newly created	Source of Fund	Total
Campus area	50 Acres			50 Acres
Class rooms	30			30
Laboratories	6			6
Seminar Halls	2			2
No. of important equipments purchased $(\geq 1-0 \text{ lakh})$ during the current year.				
Value of the equipment purchased during the year (Rs. in Lakhs)				
Others				

4.2 Computerization of administration and library

GPF Accounting, Pay Bill, CPS Accounting, WIFI (Partial), All Notifications

## 4.3 Library services:

	Existing		New	yly added	Total	
	No.	Value	No.	Value	No.	Value
Text Books	24674		609	1,79,776.00	25283	
Reference Books						
e-Books						
Journals	25				25	
e-Journals						
Digital Database						
CD & Video	16				16	
Others (specify)						

4.4 Technology up gradation (overall)

4.6

	Total Computers	Computer Labs	Internet	Browsing Centres	Computer Centres	Office	Depart -ments	Others
Existing	50	02	01	01	Nil	Nil	Nil	Nil
Added	3	Nil	Nil	Nil	Nil	Nil	Nil	1 (Sony Colour TV)
Total	53	02	01	01	Nil	Nil	Nil	Nil

4.5 Computer, Internet access, training to teachers and students and any other programme for technology upgradation (Networking, e-Governance etc.)

Nil	
Amount spent on maintenance in lakhs :	
i) ICT	97,800.00
ii) Campus Infrastructure and facilities	2,54,257.00
iii) Equipments	74,997.00
iv) Others	Nil
Total :	4,27,054.00

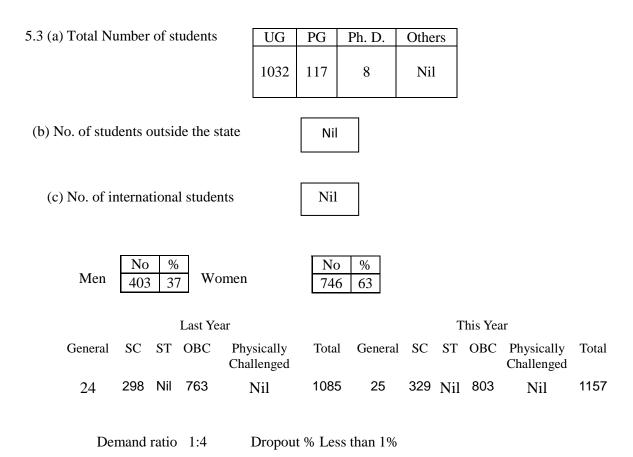
# Criterion – V 5. Student Support and Progression

5.1 Contribution of IQAC in enhancing awareness about Student Support Services

- Remedial and Bridge Coaching
- Communication exercises
- Placement training and guidance

5.2 Efforts made by the institution for tracking the progression

- Scholarship
- Communal Reservation and Gender Equality
- Campus Tranquillity
- Student Feedback

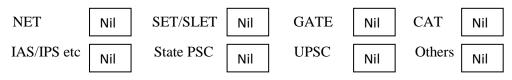


5.4 Details of student support mechanism for coaching for competitive examinations (If any)

i.	Department level initiatives like development of
	Competitive Exam skills.
ii.	Interaction with successful candidates like Revenue
	Inspector, VAO.
iii	. Special Coaching for UGC-NET/SET, TNPSC Exams.
iv	. Career Guidance and Counselling.

No. of students beneficiaries

5.5 No. of students qualified in these examinations



## 5.6 Details of student counselling and career guidance

i.	Orientation Programme for Freshers
ii.	Bridge Course and Remedial coaching for the
	needy students
iii.	Department level guidance in career
	opportunities

No. of students benefitted



5.7 Details of campus placement

On campus			Off Campus		
Number of Organizations Visited	Number of Students Participated	Number of Students Placed	Number of Students Placed		
-		10	Nil		

## 5.8 Details of gender sensitization programmes

i.	Counselling given to Women students to sensitize
	them with regard to gender biases.
ii.	Special Conferences arranged with experts in law
	and women organizations.

## 5.9 Students Activities

5.9.1 No. of students participated in Sports, Games and other events

State/ University level 12	National level	04 International le	evel Nil
No. of students participated in cultural events			
State/ University level	National level	International le	evel
12		Nil	Nil

## 5.9.2 No. of medals /awards won by students in Sports, Games and other events

	ounies une	other events	
Sports : State/ University level 12 National level	Nil	International level Nil	
Cultural: State/ University level National level	Nil	International level Nil	
5.10 Scholarships and Financial Support			
	Number of students	Amount	
Financial support from institution	Nil	Nil	
Financial support from government	622	21,69,570	
Financial support from other sources	Nil	Nil	
Number of students who received International/ National recognitions	Nil	Nil	
5.11 Student organised / initiatives			
Fairs   : State/ University level   Nil   National level	Nil	International level Nil	
Exhibition: State/ University level 01 National level	Nil	International level Nil	
5.12 No. of social initiatives undertaken by the students	04		

5.13 Major grievances of students (if any) redressed: more classrooms added

## **Criterion – VI**

## 6. Governance, Leadership and Management

6.1 State the Vision and Mission of the institution

Vision – Learning Is For Excellence – LIFE

Mission – Providing the Rural Youth the Obeissance with Value-based Instruction and Discipline through Education - PROVIDE

6.2 Does the Institution has a Management Information System

- 1. Yes. Partly. General Administration is quasi-computerized.
- 2. Admission and attendance are semi-computerized.
- 3. Website is informative with more links and updated scrolls.

6.3 Quality improvement strategies adopted by the institution for each of the following:

## 6.3.1 Curriculum Development

Done by the University (Alagappa University, Karaikudi)

## 6.3.2 Teaching and Learning

- 1. Hands-on experience, self-learining, peer-learning, and e-learning are encouraged in addition to traditional lecture method.
- 2. Continuous Internal Assessment and Systematic Learning with multi-media thrust.

#### 6.3.3 Examination and Evaluation

- 1. Term-end and Final exams are conducted by the University.
- 2. Continuous Internal Assessment conducted by the college.

#### 6.3.4 Research and Development

- 1. Project Culture Thrust implemented to Final Year Post-Graduate students.
- 2. Teaching faculty without Ph.D. are encouraged to take up Research programmes.
- 3. All the teaching staff, with or without Ph.D. motivated to apply for financial aids to pursue research projects to be socially productive.

## 6.3.5 Library, ICT and physical infrastructure / instrumentation

- More library books and journals added every year
- Enhancement of ICT in all the Departments emphasized.

#### 6.3.6 Human Resource Management

- Orientation/Refresher courses
- Career advancement scheme
- Inland and overseas participation in conferences and seminars.

#### 6.3.7 Faculty and Staff recruitment

Done by the Management as per need under norms and procedures Prescribed by the Government.

#### 6.3.8 Industry Interaction / Collaboration

#### 6.3.9 Admission of Students

Based on merit and the Reservation Policy of the Government Transparency and early completion of admission effected.

#### 6.4 Welfare schemes for

Teaching	Group Insurance, Health Club, Festival Advance, Gym, Canteen, Co-operative Thrift and Loan facility, etc.
Non teaching	Group Insurance, Health Club, Festival Advance, Gym, Canteen, Co-operative Thrift and Loan facility, etc
Students	Scholarship, Fee Concession, Gym, Canteen, Ladies Rest Room, Fee concession and Add-on Courses through IGNOU, etc.

Yes

No

6.5 Total corpus fund generated



6.6 Whether annual financial audit has been done

6.7 Whether Academic and Administrative Audit (AAA) has been done?

Audit Type	Ex	External		Internal	
	Yes/No	Agency	Yes/No	Authority	
Academic	Yes	Expertise	Yes	Senior Faculty and IQAC	
Administrative	Yes	JDCE, Madurai	Yes	Government Audit Bodies	
6.8 Does the University/ Auto	onomous Colle	ege declare results	within 30 da	iys?	
For	UG Programr	nes Yes	✓ No		
For	PG Programm	nes Yes	✓ No		
6.9 What efforts are made by	the University	// Autonomous Co	ollege for Exa	amination Reforms?	
Made by the Univer	sity				
6.10 What efforts are made b	y the Universit	ty to promote auto	onomy in the	affiliated/constituent	colleges?
Leadership develop	ment given				

## 6.11 Activities and support from the Alumni Association

- Online alumni registration and interaction
- Prizes for College Sports Day sponsored

#### 6.12 Activities and support from the Parent – Teacher Association

- Annual meets held
- Teaching staff appointed under PTA fund as per need.
- 6.13 Development programmes for support staff
  - ICT training given
  - Career benefits given when qualification and skills are met with

6.14 Initiatives taken by the institution to make the campus eco-friendly

- Many saplings planted
- Medicinal plants nurtured
- Reduction of plastics use strived for

## **Criterion – VII**

## 7. Innovations and Best Practices

- 7.1 Innovations introduced during this academic year which have created a positive impact on the functioning of the institution. Give details.
  - Two day Freshers Orientation given to the students on Motivation, Selfanalysis, and career opportunities.
  - Use of multimedia in all spheres of learning in all the Departments.
- 7.2 Provide the Action Taken Report (ATR) based on the plan of action decided upon at the beginning of the year
  - General hygiene of Staff, students and the environment improved.
  - Staff vacancies filled.
- 7.3 Give two Best Practices of the institution (please see the format in the NAAC Self-study Manuals)
  - Extension activities/community outreach programme planned and executed.
  - Soft Skill Development

## \*Provide the details in annexure (annexure need to be numbered as i, ii,iii)

#### 7.4 Contribution to environmental awareness / protection

- Green cover expansion in the campus initiated
- Students encouraged to plant saplings in their surroundings

7.5 Whether environmental audit was conducted?



7.6 Any other relevant information the institution wishes to add. (for example SWOT Analysis)

Nil

## 8. Plans of institution for next year

- Get More space for Students and Staff.
- Improvement of Quality on all fronts, Teaching, Learning and Administration.

Name <u>A.S.ARULSAMY</u>

Signature of the Coordinator, IQAC

Name DR.G.XAVIER

Signature of the Chairperson, IQAC

\*\*\*